210

TRIAL IN PROGRESS: PROSERA, A PHASE 3 STUDY OF THE EFFICACY AND SAFETY OF SERALUTINIB IN ADULTS WITH PULMONARY ARTERIAL HYPERTENSION (PAH)



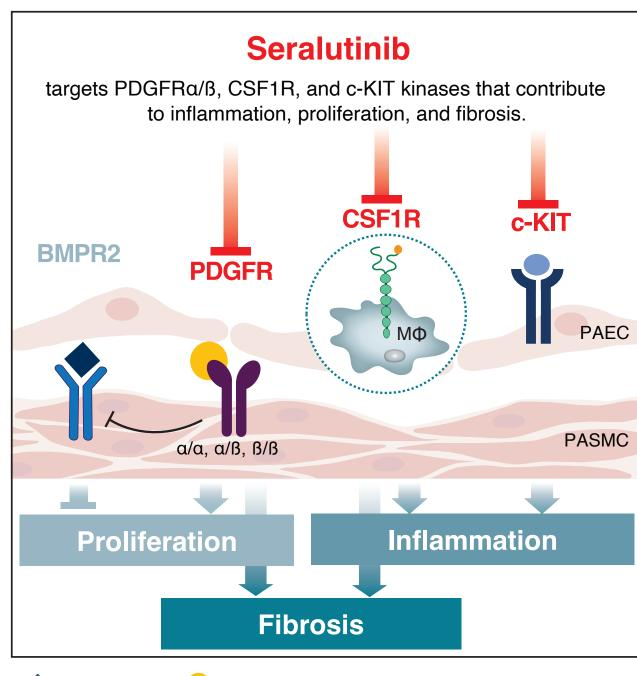
Olivier Sitbon¹, Raymond L. Benza², Richard N. Channick³, Kelly M. Chin⁴, Robert P. Frantz⁵, Hossein-Ardeschir Ghofrani⁶, Anna R. Hemnes⁷, Luke S. Howard⁸, Vallerie V. McLaughlin⁹, Roham T. Zamanian¹⁰, Jean-Marie Bruey¹¹, Matt Cravets¹¹, David Mottola¹¹, Lawrence S. Zisman¹¹, Ed Parsley¹¹, Robert F. Roscigno¹¹, Richard Aranda¹¹, Jean-Luc Vachiéry¹²

¹Hôpital Bicêtre (AP-HP), Université Paris-Saclay, Le Kremlin-Bicêtre, France; ²Icahn School of Medicine at Mount Sinai, Mount Sinai, Mount Sinai, Mount Sinai Hospital, New York, NY, USA; ³University of California Los Angeles, CA, USA; ⁴UT Southwestern Medical Center, Dallas, TX, USA; ⁵Mayo Clinic, Rochester, MN, USA; ⁰Justus-Liebig-University Giessen and Marburg Lung Center (UGMLC), Institute for Lung Health, Cardio-Pulmonary Institute; Member of the German Center for Lung Research (DZL), Giessen, Germany; ¬Vanderbilt University, Vanderbilt University Medical Center, Nashville, TN, USA; ⁰Imperial College Healthcare NHS Trust, Hammersmith Hospital, London, UK; ⁰University of Michigan, Ann Arbor, MI, USA; ¹Ostanford University School of Medicine, Stanford, CA, USA; ¹Ostanford, CA, USA; ¹Ostanford,

BACKGROUND

- PDGFRα/β, CSF1R, and c-KIT kinase pathways drive inflammation, proliferation, and fibrosis that contribute to pulmonary vascular remodeling in PAH¹ (**Figure**)
- Seralutinib is a potent tyrosine kinase inhibitor (TKI) targeting these pathways
- Seralutinib is the only inhaled TKI intentionally developed as a treatment for PAH and specifically formulated as a dry powder to reach the site of the disease and limit systemic exposure²

BMPR2, bone morphogenetic protein receptor type 2; c-KIT, mast/stem cell growth factor; CSF1R, colony stimulating factor 1 receptor; MΦ, macrophage; PAEC, pulmonary artery endothelial cell; PASMC, pulmonary artery smooth muscle cell; PDGFR, platelet-derived growth factor receptor.



◆ BMPR2 ligand ← PDGFR ligand ◆ CSF1R ligand ◆ c-KIT ligand Inhibition by seralutinib

The Phase 2 TORREY Study

- Double-blind, randomized, placebo-controlled study of inhaled seralutinib in patients with WHO Group 1 Pulmonary Hypertension, PH (NCT04456998)
- TORREY met its primary endpoint, demonstrating a significant reduction in pulmonary vascular resistance (PVR) from baseline to Week 24 (-14.3%; p = 0.0310), with favorable tolerability³
- Prespecified subgroup analyses showed greater benefit in Functional Class (FC) III patients and patients with REVEAL 2.0 risk score ≥ 6
- The reduction in PVR and increase in pulmonary artery compliance in conjunction with a reduction of NT-proBNP indicates that seralutinib is reducing right ventricular afterload and having a beneficial effect on the right heart

PROSERA, A PHASE 3 STUDY OF SERALUTINIB IN PAH

- PROSERA is a phase 3, randomized, double-blind, placebo-controlled study to evaluate the efficacy and safety of inhaled seralutinib in adults (ages 18–75 y) with WHO Group 1 PH (NCT05934526)
- 350 patients are to be enrolled at ~160 investigational sites globally throughout North America, Europe, Latin America, and Asia Pacific (**Figure 1**)
- Eligible patients will be randomized 1:1 to receive seralutinib 90 mg or placebo twice daily (BID) by dry powder inhalation, in addition to background PAH therapy (**Figure 2**)

Key Inclusion Criteria

- Adults ≥ 18 and ≤ 75 years old
- WHO Group 1 PH
- WHO FC II or III
- PVR ≥ 400 dyne•s/cm⁵
- Baseline 6MWD 150 450 m*
 Either PEVEAL Lite 2 rick score > 5 or NT pro
- Either REVEAL Lite 2 risk score ≥ 5 or NT-proBNP ≥ 300 ng/L*
- Stable treatment with one to three standard of care PAH background therapies

*Key enrichment criteria

Endpoints

Primary

Change in 6-minute walk distance (6MWD) from baseline to Week 24

Key Secondary

- Time from 1st dose to 1st event of clinical worsening
- Proportion of patients who achieve all components of a composite endpoint of clinical improvement at Week 24 in the absence of clinical worsening:
 - Decrease in WHO FC or maintenance of WHO FC II
 - Decrease in NT-proBNP ≥ 30% or maintenance at < 300 ng/L
 - Increase in 6MWD ≥ 10% or ≥ 30 m
- Change vs baseline in NT-proBNP at Week 24
- Proportion of patients with ≥ 1 point decrease in REVEAL Lite 2 risk score vs baseline at Week 24

Safety

• Incidence of treatment-emergent adverse events (TEAEs), serious TEAEs, and TEAEs of special interest

Exploratory

 Seralutinib plasma concentrations and pharmacodynamic biomarkers measured in blood and plasma samples

Figure 1. Countries With PROSERA Study Sites

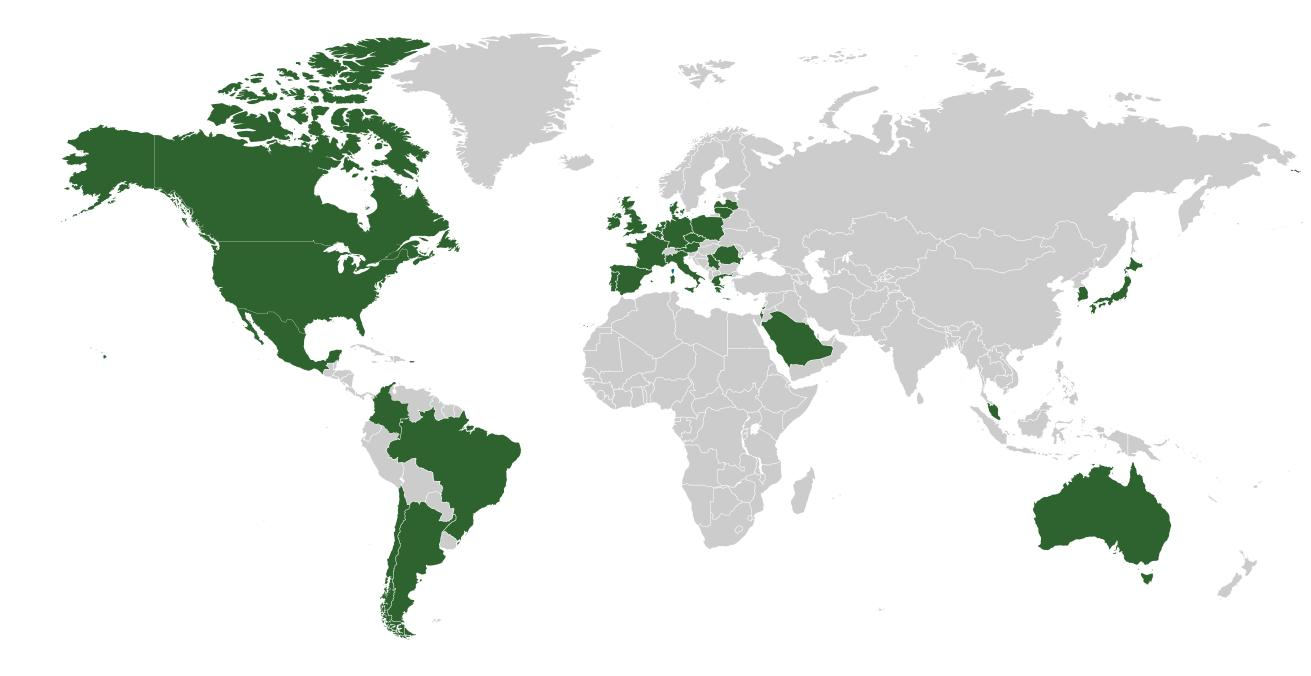
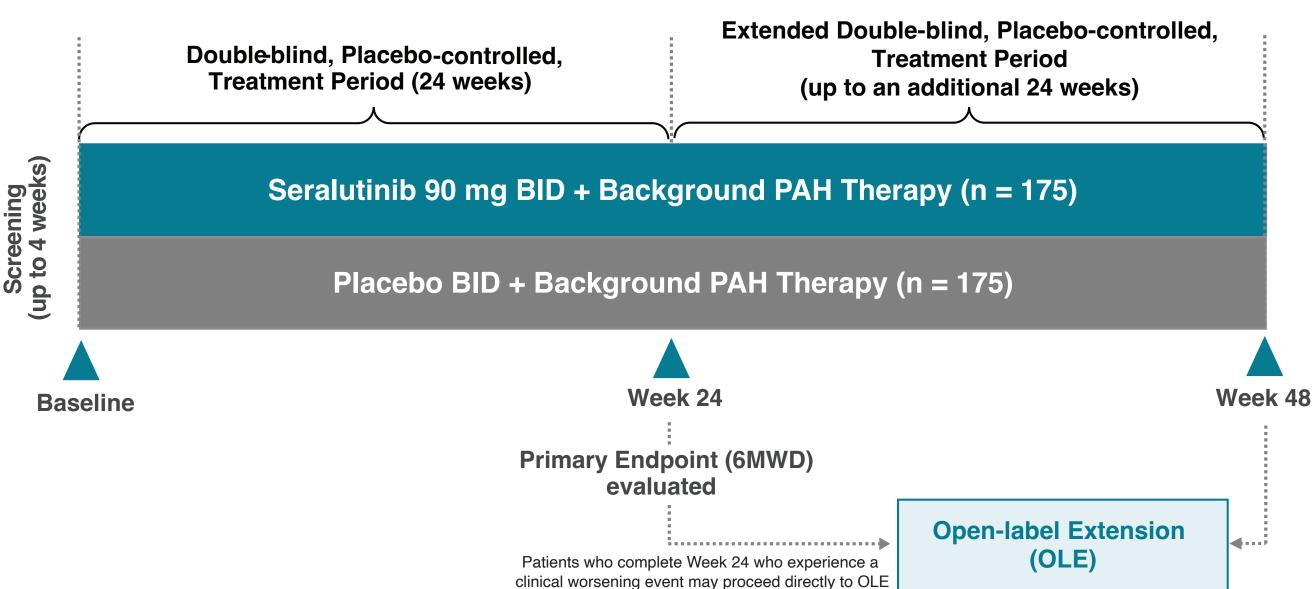


Figure 2. PROSERA Study Schema



Functional Respiratory Imaging (FRI) Substudy

Objective

 To evaluate the effect of seralutinib vs placebo on changes in the pulmonary vasculature as assessed by high-resolution chest computed tomography

Endpoints include changes in:

- Pulmonary vasculature blood volume
- Pulmonary blood volume as % total lung volume
- Fibrosis score
- Image-based ventilation to perfusion score from baseline to Week 24

SUMMARY

- Seralutinib is a potent small-molecule TKI that targets PDGFRα/β, CSF1R, and c-KIT, and was specifically designed for inhalation to maximize the therapeutic index and limit systemic exposure
- In the phase 2 TORREY study in patients with PAH, seralutinib demonstrated significant reduction in PVR compared to placebo, and significant improvements in NT-proBNP and right heart function, with favorable tolerability
- The phase 3 PROSERA study in patients with WHO Group 1 PH, FC II/III, is now enrolling (NCT05934526)

